

Sovereign Health Care

Solvency and Financial Condition Report (SFCR) 2019

Version: 2019

Date: 25 March 2020

Any communication concerning this document should be addressed to:

Finance Director Sovereign Health Care Royal Standard House 26 Manningham Lane Bradford West Yorkshire BD1 3DN

Key Document Summary

Document Status	Live
Document Owner	Finance and Investment Committee
Approved by	Board
Date Approved	25 March 2020

CONTENTS

Conte	nts	3
1.	Company Details	4
2.	Introduction	5
3.	Statement of Directors' responsibilties	6
4.	Objectives of the SFCR	7
5.	Business and Performance	8
6.	System Of Governance	12
7.	Risk profile	20
8.	Valuation for solvency purposes	27
9.	Capital Management	31
Δnner	ndix 1 – Solvency and Financial Condition Report required Templates	33

1. COMPANY DETAILS

Company Number: 00085588

Firm Reference Number: 202818

Registered Office: Royal Standard House

26 Manningham Lane

Bradford West Yorkshire BD1 3DN

Registered Auditors : BDO

55 Baker Street

London W1U 7EU

Bankers : Svenska Handelsbanken, AB

1st Floor

Centre of Excellence

Hope Park Bradford BD5 8HH

Solicitors: Gordons LLP

Piccadilly House 8 Duke Street Bradford BD1 3QX

Investment Managers : Torevell & Partners

5 Oxford Court Manchester M2 3WQ

Internal Audit : Naylor Wintersgill

Carlton House

Grammar School Street

Bradford BD1 4NS

Regulators : Prudential Regulation Authority

20 Moorgate London EC2R 6DA

Financial Conduct Authority 25 The North Colonnade

London E14 5HS

2. INTRODUCTION

Sovereign Health Care's SFCR is both a forward and backward looking document which demonstrates how Sovereign's Board of Directors has identified and assessed the Company's risks and capital requirements. It summarises the Board's agreed understanding of Sovereign's risk profile and the processes and measures taken to ensure that we have in place the necessary controls, which are proportionate, to the nature, scale and complexity of the risks inherent to the business.

The document details the Company's risk appetite, i.e. the level of risk that the Board has agreed is appropriate, how the identified risks are viewed and managed and the regulatory requirements related to ensure the Company has sufficient financial strength to meet its obligations and the controls in place to safeguard the retained capital within the business.

This document gives a clear insight into the regulatory requirement for the holding of capital and the position of the business in relation to these requirements.

The SFCR is an integral part of understanding the business from an external perspective, and will be updated in accordance with the regulatory requirements to reflect any significant change in our risk profile, capital position, capital management or systems of governance.

The document covers the legal group as a whole, comprising:

Sovereign Health Care - a company limited by guarantee, and its subsidiaries (directly owned and UK based)

- Sovereign Health and Insurance Services Limited Third party product sales
- Sovereign Assured Partners Limited Introducer Appointed Representative

Brentserve Limited, a property owner and management company and former subsidiary of Sovereign Health Care was dissolved on 4 December 2018.

Following CP8/18 "Solvency II: external audit of the public disclosure requirement", in which the PRA proposed removing the external audit requirement for the SCFRs of certain small Solvency II firms and groups, the PRA published PS25/18.

The threshold will be defined by the result of a calculation based on gross written premiums and best estimate liabilities. The metric means that firms with gross written premiums of less than £100m and best estimate liabilities of less than £1bn are likely to be classified as small insurers and therefore not require an audit of their SFCR.

Sovereign Health Care has applied the metric as stated above, and the board are of the opinion the SFCR will not require an audit.

3. STATEMENT OF DIRECTORS' RESPONSIBILTIES

The Directors are responsible for preparing the SFCR in accordance with the Prudential Regulation Authority (PRA) rules and SII regulations.

The PRA Rulebook for SII firms in Rule 6.1(2) and Rule 6.2(1) of the Reporting Part requires that the Company must have in place a written policy ensuring ongoing appropriateness of any information disclosed and that the Company must ensure that its SFCR is subject to approval by the Directors.

Each of the Directors, whose names and functions are listed in the Board of Directors section of the Report and Accounts, confirm that, to the best of their knowledge:

- 1. Throughout the financial year in question, the Company has complied in all material respects with the requirements of the PRA rules and SII Regulations as applicable; and
- 2. It is reasonable to believe that, as at the date of the publication of the SFCR, the Company continues to comply, and will continue so to comply in future.

By Order of the Board on 25th March 2020.

Russ Piper

Chief Executive

4. OBJECTIVES OF THE SFCR

The SFCR is a public document and a requirement of the Solvency II EU directive and formalises the performance of the business for the year under review, combined with explaining the practical and prudent way in which risk and capital are managed within Sovereign Health Care (Sovereign) as part of the business strategy and risk management system. Whilst Sovereign enjoys a significant excess of capital compared to the required solvency level, the SFCR shows the key business risks are understood by the Board, monitored regularly within the context of the Company's risk appetite, and that sufficient capital is allocated against those risks identified and how the value of capital is determined for Solvency purposes.

The SFCR is both a forwards and backwards looking document. The SFCR is designed to allow interested parties to understand Sovereign's historical performance, the specific risks the business faces, how it views and manages these risks and the value of the business as measured under the Solvency requirements.

We have designed Sovereign's SFCR process to ensure that it is tailored to reflect the Company's business model, organisational structure and the risks faced by Sovereign in a proportionate manner.

The Minimum Capital Requirement (MCR) is the minimum level of security below which the amount of financial resources should not fall. When the amount of eligible basic own funds falls below the Minimum Capital Requirement, the authorisation of insurance and reinsurance undertakings may be withdrawn, if those undertakings are unable to re-establish the amount of eligible basic own funds at the level of the MCR within a short period of time. It is necessary that the MCR is calculated in accordance with a simple formula, on the basis of data which can be audited.

The Solvency Capital Requirement (SCR) should reflect a level of eligible own funds that enables the Company to absorb significant losses and that gives reasonable assurance to policyholders and beneficiaries that payments will be made as they fall due.

In order to promote good risk management, and align regulatory capital requirements with industry practices, the SCR should be determined as the economic capital to be held by insurance and reinsurance undertakings in order to ensure that they are able to withstand the shock from costs associated with and event once every 200 years.

That economic capital should be calculated on the basis of the true risk profile of those undertakings, taking account of the impact of possible risk mitigation techniques, as well as diversification effects.

The quantitative requirements applicable to the Company ("Pillar I" of the Solvency II framework) are laid down in six sections:

- Valuation of assets and liabilities
- Technical provisions
- Own funds
- Solvency Capital Requirement
- Minimum Capital Requirement
- Investments.

The Pillar I requirements are based on an economic total balance sheet approach. This approach relies on an appraisal of the whole balance-sheet of the Company, on an integrated basis, where assets and liabilities are valued consistently.

Such an approach implies that the amount of available financial resources of insurance and reinsurance undertakings should cover its overall financial requirements, i.e. the sum of un-subordinated liabilities and capital requirements.

5. BUSINESS AND PERFORMANCE

Sovereign Health Care was founded in 1873 as the Bradford and District Hospital Fund with the purpose of raising funds for local hospitals. Whilst it has evolved over the years, we remain a not for profit/not for dividend provider of health care cash plans to around 75,000 individuals. The range of health cash plans are low cost, monthly renewable policies with the purpose of financially supporting our customers when they incur everyday health care costs.

The following principles remain core to the business;

- To remain an independent company and provider of individual and company health care cash plans
- To grow our customer numbers in a profitable manner
- To be able to give between 5% and 10% of annual turnover each year in charitable donations from investment returns
- To deliver value for money and useable products to its customers
- To remain a low compliance risk to our regulators

In addition to the provision of cash plans to individuals, Sovereign has signed key strategic partnerships with carefully selected third party providers of complementary products in order to expand the benefit offering to the current and future customer base.

The businesses, UK only, core operations and profitability remain firmly based in cash plans. Sovereign offer a number of products which generally fall into two types of schemes which are either funded by individuals from their own means or provided by employers.

The Health Care Cash Plan gives access to over 20 types of benefit, with cover for dental and optical treatment being the most popular. In all cases the person covered by the policy benefits is regarded as the policyholder, regardless of who pays the premium.

All our individual health cash plans are community and linear priced where we are providing the actual benefit. This means customers are not disadvantaged by age, health history, occupation or opaque underwriting methods. We encourage our customers to use their health cash plans and over the past 3 years we have paid out annually an average of in excess of £7.4m in benefits to our customers.

Policyholders use their plan by arranging and receiving specific types of everyday health care treatment, settling the bill and if covered by the cash plan submitting the receipt and claim form to us for reimbursement of a percentage of the costs incurred (product dependent 50%-100%) up to their relevant cover level limit.

The business employs approximately 50 people and all have the objective to provide customers with the best possible service and value for money. Because we do not have shareholders we aim to give back in benefits as much as possible but recognise for long term sustainability the amount we return needs to reflect upon our operating expenses and overall income. As is traditional for the business, we donated £855,000 to charitable causes during 2019. For future periods we intend to keep the level of charitable donations at a minimum level of £600,000, or between 5 and 10% of annual turnover.

The company acknowledges the cost pressures being placed upon it and is actively engaged in looking at a range of solutions to mitigate this, albeit within the framework of remaining an independent entity. For example, should the opportunity arise where the company can consider options to share some common back office costs these will be considered, as long as they meet the requirements of reducing the compliance related policy servicing costs.

2019 saw Sovereign Health Care launch two new initiatives to enhance our service offering to customers. Firstly, we used our secure portal to give customers access to Sovereign Perks, a discount shopping platform offering a

wide range of goods and services. Second, in September 2019 we introduced GP24, allowing our customers GP consultations via telephone and online platforms. We see this additional service as giving valuable support to customers who may have difficulties in accessing their own GP on occasions. The aim is to support people's wellbeing regardless of whether help is accessed through the NHS or other means.

Dignity, respect and treating each other as we wish to be treated is as important as our overall business results. The way in which we interact with each other as colleagues, customers and other stakeholders is essential for our future and the Board made a commitment to our Culture and Values initiative which commenced during the year and will complete in 2020.

The current route to delivering a reduction in the ongoing service costs and provide a competitive advantage in the market place is through continued investment in our technological solutions. To date this investment has delivered a new policy administration system, new IT hardware platform, more robust disaster recovery, a new accounting platform, transition to in-house hosting of all key systems, improvements in our claims processing methodology, insurance processing platform availability and robustness improvements and delivery of a new hosted website and joining capability. In 2018, significant steps were achieved to deliver our on-line self-service customer portal, with this service being fully marketed throughout 2019. At the end of December 2019, over 14,500 registrations were completed for this service. Further investment was committed in 2019 to make additional improvements to our administration system and processes, all aimed to allow a customer the choice in how they wish to deal with Sovereign and for Sovereign to deal with any and all enquires in as efficient manner as possible, this IT improvement program will continue into 2020.

The investment in systems will deliver multiple benefits to the company including improvements in costs, efficiency and customer service leading to successful customer retention activity. Additionally, better use of data will allow the company to achieve targeted marketing campaigns based upon customer behaviour and preferences. These developments whilst initially viewed as a defensive measure in retaining our existing core book of business, will also deliver the ability to meet increased demands but in a cost efficient manner and without a proportional increase in operating costs. The ability to grow through a chosen strategic direction with confidence that the back office can support without significant change or enhancement, will place the company in a position of considerable strength moving forwards.

Another key focus for 2019, was the strengthening of the Company's Corporate Governance. Sovereign Health Care adopted the AFM Corporate Governance Code as of 1 January 2019 in an appropriate manner for the size and complexity of our organisation. The Board are of the opinion, all principles set out below were met:

- **Purpose and Leadership** An effective board promotes the purpose of an organisation, and ensured that its values, strategy and culture align with that purpose.
- Board Composition Effective board composition required an effective chair and a balance of skills, background, experience and knowledge with individual directors having sufficient capacity to make valuable contribution. The size of a board should be guided by the scales and complexity of the organisation.
- **Director Responsibilities** The board and individual directors should have a clear understanding of their accountability and responsibilities. The board's policies and procedures should support effective decision-making and independent challenge.
- Opportunity And Risk A board should promote the long-term sustainable success of the organisation by identifying opportunities to create and preserve value, and establish oversight for the identification and mitigation of risks.
- **Remuneration** A board should promote executive remuneration structures aligned to the long-term sustainable success of an organisation, taking into account pay and conditions elsewhere in the organisation.

• Stakeholder Relations and Engage - Directors should foster effective stakeholder relationships aligned to the organisation's purpose. The board is responsible for overseeing meaningful engagement with stakeholders, including the workforce, and having regard to their views when taking decisions.

The Board of the company are keen to remain focused on the areas where the company has expertise and not expand beyond our knowledge or capability, as such Sovereign will continue to focus on the provision of good value, simple, easy to use cash plans within the UK market.

Sovereign, as previously noted, is a company limited by guarantee and has no single controlling shareholders. The ownership of the company is split amongst the Board in equal shares, with the memorandum and articles of association of the company determining the operation of the model of control.

Performance

For the year ended 31 December 2019 the consolidated Sovereign Health Care statutory results show an overall pre-tax profit of just over £7m (2018: £4.8m loss), the net underwriting result shows a loss for the year of £217k (2018: £45k loss), mostly driven by the high claims experience in 2019. The introduction of the online portal has made claiming easier and quicker for our customers. Whilst this may have impacted the claims paid in the year, the Board believes this demonstrates the usability of the product offering. This underwriting loss also includes an investment of £215k (2018: £342k) in technology improvements in the year that have been charged to the income account. The significant non-technical deficit from 2018 was reversed, producing an £8m surplus (2018: £4.1m deficit), as global stock markets ended the year on a positive note. The FTSE 100 index ended 2019 at 7,542, within 5% of its all-time high of 7,903 set in May 2018. In the UK, the unexpectedly decisive victory for the Conservatives meant the UK left the EU on 31 January 2020. Whilst the timetable for agreeing a new trade deal appears tight, the removal of short term political uncertainty had provided a boost to the UK shares.

The company remains mindful that markets can be volatile and as a result we look to ensure that the underlying business remains profitable and self-supporting.

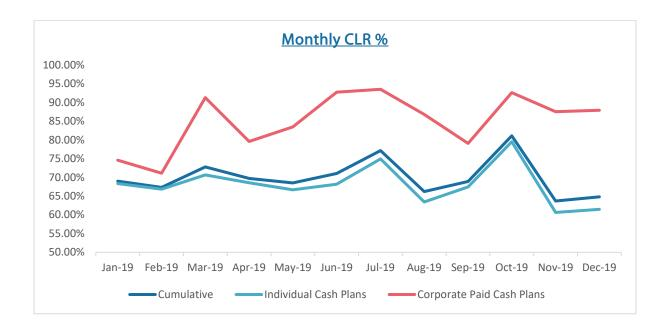
	2019 £000's	2018 £000's
Earned Income		
Net Written Premiums	10,911	10,979
Net Commisions Received	57	66
Claims incurred		
Net Claims Paid	(7,838)	(7,453)
Net operating expenses	(3,347)	(3,637)
Underwriting Result	(217)	(45)
Investment Income - Net	1,287	1,172
Interest Payable	-	-
Realised gain/(loss) on investments	3,359	(206)
Unrealised gain/loss) on investments	3,421	(5,093)
Charitable donations	(855)	(675)
Surplus/(deficit) before taxation	6,995	(4,847)

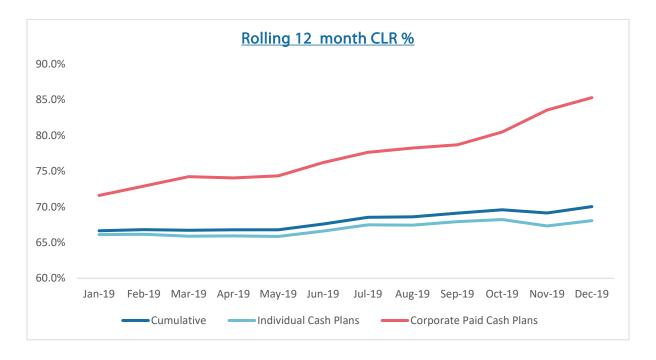
Performance (continued)

The volume and value of claims remains the key factor in the overall underwriting performance of the business, with the claims loss ratio ("CLR") being the key measure identified of monitoring the both the individual books of business and the overall insurance book. The CLR is the ratio of claims paid to policyholders compared to the total value of premiums received from policyholders.

There has been a significant increase in claims in the corporate paid cash plans, the product accountable for these claims underwent a price review in 2019 and will be actioned in 2020. The Board believes this product should be used by our customers, however, must be priced appropriately in accordance with the underwriting to ensure sustainability.

The CLR by book type is detailed below. Please note that the Cumulative analysis shown below is the aggregate of all books of business, cash plan and corporate paid plans.





6. SYSTEM OF GOVERNANCE

The Board is the governing body of the Company and establishes, monitors and controls a framework of prudential controls to advance the Company in its objectives. Generally, the Board ensures that the Company acts in accordance with prudent commercial principles, high ethical standards and otherwise strives to meet stakeholder expectations through maximising long-term value. The Board has delegated authority for the day to day operational management of the Company to the Executive team.

The responsibilities and functions of the Board include:

- Input into, and final approval of, the corporate strategy, including setting performance objectives and approving business plans and budgets
- Reviewing and guiding systems of risk management, internal control, ethical practice and legal compliance
- Monitoring both corporate performance and implementation of strategies and policies
- Approving major capital expenditure, leases, acquisitions, divestitures and monitoring capital management
- Ensuring suitability and integrity of both financial and all other reporting
- Ensuring suitability of policies and processes in important areas, including occupational safety and health, environment and legal compliance
- Enhancing and protecting the reputation of the Company

Matters which are specifically reserved for the Board include:

- Appointment and remuneration of the Chair
- Appointment and remuneration of Directors
- · Establishment of Board committees and determining their membership and delegated authorities

To support Board effectiveness and efficiency, the Board has established the following committees:

- Finance and Remuneration committee
- Audit and Risk committee
- Sales and Marketing committee
- Compliance and Governance committee
- · Community funding committee
- Systems and IT committee

Terms of Reference for each committee have been adopted by the Board. The Terms of Reference of each committee and their membership are reviewed annually by the Board.

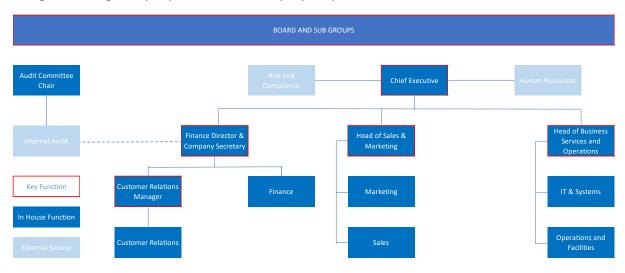
Board Remuneration

The Company operates a flat rate of remuneration for all non-executive Board members with no variable element. Executive Board members remuneration is determined by their individual contracts of employment. In response to the issuance of guidance on the relative levels of senior individuals within the Companies relative levels of fixed and/or variable remuneration the Company has in 2018 adjusted the bonus scheme and annual salaries of the appropriate employees in order that the variable element would be in line with the appropriate guidance.

The flat rate relative to non-executive directors provides simplicity and clarity on the levels of remuneration for the business. The Standard rate of remuneration is augmented for specific duties undertaken by non-executive members of the Board and the list of these additional duties eligible for remuneration may vary from time to time. A flat rate allowance for duties outside of the scope of individual roles and responsibilities has been agreed and is operated on a per day basis. Any variation would be subject to review and agreement by the Finance and Remuneration committee for presentation to the Board as a whole. Currently the roles of Chair of the Board and Chair of the Industry body (now defunct) receive an additional remuneration allowance.

Fit and Proper Requirements

The 'Fit and proper' requirement is the standard required by the Financial Conduct Authority (FCA) and the Prudential Regulation Authority (PRA) when appointing controlled function holders. Sovereign applies the same requirements when appointing those who effectively run the undertaking or have other key functions. The Company is satisfied that compliance with the framework is sufficient to ensure that individuals fulfilling controlled functions meet all relevant regulatory requirements. The framework is regularly reviewed to ensure that it will meet all the requirements of the Senior Managers and Certification Regime (SM&CR) as introduced by the FCA from 10 December 2018 (previously the Senior Insurance Managers Regime) and any subsequent changes in the regulatory requirements. The company's key functions and internal structure are shown below:



The Compliance function adopts appropriate systems and controls in the registration of individuals across the Company ensuring that identified individuals meet the regulators' fit and proper criteria at the point of registration and subsequently, including but not limited to external verification process and internal assessment. In addition, registered and notified individuals are required to complete an annual attestation confirming that the Fit and Proper Requirements have been maintained and that they continue to adhere to the Conduct Standards.

Own Risk and Solvency Assessment (ORSA)

The ORSA document provides a key pillar to the overall control and understanding of the business from the perspective of the Board.

The ORSA is updated on an annual basis, for approval in the first half of the year following the period in to which it refers, i.e. the 31 December 2019 ORSA will be reviewed and approved by the Board prior to 31 July 2020.

The ORSA process will act as a trigger for management actions which the Board will review and authorise as required. Where risks are identified that are beyond the company's risk appetite, as detailed in the risk tolerance summary, actions should be undertaken to bring these back within the defined acceptable levels. It is recognised that additional capital will not reduce the risk, it will only provide a financial buffer while management actions are sought to deal with the risks identified. Sovereign's risk management framework continues to evolve through enhanced modelling, monitoring and feedback and provides the basis for the Boards calculation of its own capital requirements within the business.

Ongoing monitoring of the key items highlighted within the ORSA forms part of Sovereign's Board meetings. However, it should be noted that the monitoring of risk and the management of the risks is built into the operations of the Company. Any deficiencies highlighted through this continual monitoring will be brought to the attention of the Executives for action, and where required the Board will be informed and/or asked to approve any resulting action where this falls outside of the current levels of delegated authority.

Internal Controls

The Board view an effective system of internal control as a key mechanism by which they discharge their fiduciary responsibilities.

Sovereign believes that a sound system of internal control helps safeguard Sovereign's assets by facilitating safe, reliable and efficient operations, by assisting us to comply with applicable laws and regulations, and by helping us ensure the reliability of our internal and external reporting.

All members of Sovereign's staff have a responsibility to ensure the effective application of internal controls in their areas of responsibility and to act in a way that safeguards our assets from loss, inappropriate use and fraud.

In addition Article 46 of the Solvency II directive requires:

"Insurance and reinsurance undertakings shall have in place an effective internal control system. This system shall at least include administrative and accounting procedures, an internal control framework, and appropriate reporting arrangements at all levels of the undertaking and a compliance function."

The Board believes that sound internal control and corporate governance is best achieved by processes firmly embedded within Sovereign's operations. Reviewing the effectiveness of internal control is an essential part of the Board's responsibilities while management is accountable to the Board for developing, operating and monitoring the system of internal control and for providing assurance to the Board that it has done so.

The Board has agreed that aspects of its internal control review work shall be delegated to the Finance and Remuneration Committee, the Risk and Audit Committee and the Compliance and Governance Committee. Each committee shall report back to the Board who will decide on the adequacy of the committee's review. It is the Board's responsibility to establish the terms of reference of each committee.

In determining the Sovereign Policies and Procedures and thereby providing what constitutes Sovereign's system of internal control the Board considers the following factors:

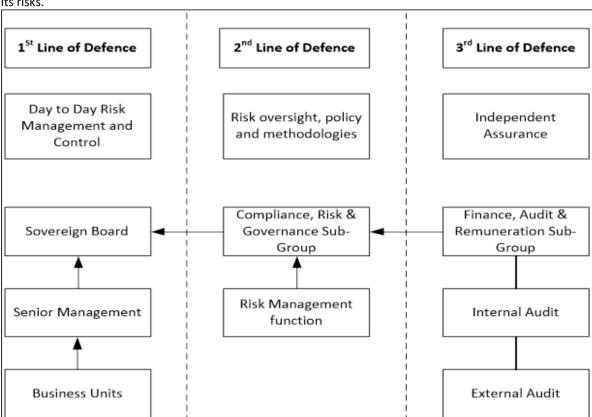
• The Business Principles and related objectives

- The nature and extent of the risks facing the Company
- The extent and categories of risk which it regards as acceptable to bear
- The likelihood of the risks concerned materialising
- Sovereign's ability to reduce the incidence and impact on the business of risks that do materialise
- The costs of operating particular controls relative to the benefit thereby obtained in managing the related risks

Sovereign retain the services of an internal audit function in order that an independent third party view on the operation of key controls and the oversight of key service providers is maintained with the necessary levels of rigour. The internal audit function report on a day to day basis to the Finance Director, however they provide the formal reporting through to the Chair of the Audit and Risk committee to ensure appropriate segregation and governance is maintained.

Risk Management

As illustrated in the diagram below, Sovereign utilises the three lines of defence model in the management of its risks.



The model comprises primary risk owners (first line), independent risk management and control functions (second line) and an independent internal audit and assurance group (third line).

First line: The vast majority of employees comprise the first line of defence. Examples include service manager, technology teams supporting the business platforms, client servicing teams and servicing client enquiries.

Second line: A smaller group of employees comprise the second line of defence. These employees have duties within the Risk & Control functions and provide independent oversight of the activities performed within the first line.

Third line: The third line of defence comprises the outsourced Internal Audit function. The reporting from this function is direct to the chairs of both the Audit and Risk and Compliance and Governance committees.

The Risk Management function reports to the Sovereign Board via the Compliance, Risk and Governance Committee.

Roles and Responsibilities

The risk management framework is supported by the risk management function but is owned by the management of the business. In order to provide a structure for the continuous review, challenge and updating of the risk register, a number of key roles have been defined, which run through the entire organisation:

Risk owner

- agree assessment of the risk with the risk management function including gross and net scores
- sign off any relevant authority levels or limits
- agree all mitigating strategies identified, plus determine if new controls are required/existing ones can be modified or removed

Control owner

- operate and monitor controls identified within the risk register
- report regularly to risk management function and risk owner regarding operation of controls
- confirm with risk management the on-going appropriateness of control scoring
- recommend to risk owner any changes in control design

All employees' job descriptions are explicit regarding risk management roles and responsibilities.

Committee responsibilities

In addition to the Compliance and Governance Committee, the Board of Sovereign has delegated responsibilities to the Finance and Remuneration Committee, the Audit and Risk Committee, the Sales and Marketing Committee, the Community Funding Committee and the Systems and IT Committee. Each of these groups have terms of reference which are risk focussed and each play a part in more formal upwards risk reporting on a quarterly basis.

The formal consideration and risk reporting of the committees is coordinated by the risk management function.

Interaction with Internal Audit

Sovereign is developing an audit plan to be prepared on a 3-year rolling basis. It will be derived by the Internal Auditor and the Audit and Risk Committee with input from senior management and the Risk Management function. The audit approach is cyclical, risk based and ensures that all high-risk areas are identified and prioritised. This ensures that the entire risk and audit universes are considered over time, unless there are appropriate and agreed reasons for them not being so.

In practice this is achieved by reviewing the risk universe against the current audit plan and to highlight those areas of the risk universe that are either not covered, or where additional audit may be appropriate. This will be presented annually to the Audit and Risk Committee, and more frequently if required. The internal audit leads will also have a private meeting at least annual with the Chair of the Audit and Risk committee in order that any confidential feedback applicable to the Executive and/or Senior team can be provided formally.

As either the audit plan or risk universe is updated, the Risk Management function will be responsible for highlighting any material risks which are not covered by the current audit plan.

Risk and Capital Assessment

The risk management framework is designed to provide management with the information it requires to maximise up-side risk, whilst acknowledging downside risks, by identifying where capital should be held.

The Risk Management function will work closely with the actuarial function to ensure that assessment of risk is integral with the ORSA and that management are provided with clear information regarding the capital impact of the current risk profile. By doing so management will be able to determine where capital is being best deployed and will have a tool to support business decisions in relation to the utilisation of capital.

Emerging Risk

As well as assessing the current risk profile of the business, the Risk Management function is also responsible for coordinating the consideration and management of any emerging risks which may be relevant to the business further down the line.

An emerging risk is defined as "an issue that is perceived to be potentially significant, but which may not be fully understood or allowed for in insurance terms and conditions, pricing, reserving or capital setting".

- Primarily the focus is on identifying emerging insurance risks and coordinating any mitigation across the business. This focus is underwriter and claims led who will ensure that emerging insurance coverage issues are regularly assessed and addressed within the underwriting teams using weekly and monthly meetings. On a quarterly basis, or more frequently if necessary, reports will be made to the Audit and Risk and/or Compliance and Governance Committees.
- At a secondary level each of the Sovereign Committees will consider on at least a six monthly basis the issue of emerging risk. Reporting will be to the Audit and Risk, and Compliance and Governance Committees.

The following represents the flow of reporting within Sovereign:

- Emerging risks will be assessed according to their likelihood of having any impact on the business given the current portfolio of business.
- It will be the responsibility of the Risk Management Function to highlight to the Compliance, Risk and Governance Committee when an emerging risk should be considered for inclusion in the risk register.

Business Performance

Performance review is conducted across all functions of the company including underwriting, reserving, finance, claims, operations and compliance. Performance review takes place on a continuous and regular basis and is formalised using a committee structure.

Performance is reviewed against business plan. As the risk framework becomes integrated within the business, some existing areas of performance review and associated management information will feed into the risk management of the business.

Management Information

Sovereign is working towards an operating environment where a regular cycle of management information is provided to the key internal stakeholders of the risk management framework, these being:

- Sovereign Board
- Compliance and Governance Committee
- Audit and Risk Committee
- Finance and Remuneration Committee

- Sales and Marketing Committee
- Systems and IT Committee
- Risk Owners

The information will provide an overview of the following:

- Top Risks (inherent, residual, dependencies)
- Moving Risks
- Risks by Owner
- Risks by Category
- Risk Appetite Utilisation
- Capital management

In addition, regular risk reports will be developed to focus on areas of high risk v appetite and ones requiring improvement in controls. It is expected that reporting requirements will change over time.

Management Information must be appropriate, complete and accurate and comply with the relevant Solvency II data standards.

People and Reward

Sovereign has a training programme which encompasses Risk Training across all aspects of the organisation. Specific training will be provided as required to Risk Owners and Control Owners regarding individual responsibilities and to promote a general 'risk v reward' way of thinking.

Performance Appraisal objectives include specific risk management or control management objectives for the relevant personnel.

Sovereign has a remuneration policy which has been designed to assist the delivery of both its business strategy and risk management strategy. No individual is encouraged to take or is rewarded for taking excessive risk, i.e. outside of stated appetites.

Technology & Infrastructure

The risk framework relies on timely and accurate information and modelling. A strong infrastructure is required to ensure that:

- Data is accurate, accessible and timely
- Modelling is robust, reliable and timely
- Management information is well organised, relevant and appropriately distributed

Investments and the Prudent Person Principle

In reviewing investments for quality and reporting purposes the company utilises recognised ratings agencies as the source for each individual investment. Where ratings are unavailable (e.g. Apple and Facebook) a full charge is taken or the lowest quality of asset is assumed. Ratings for material concentration of assets or significant counterparties are taken from a number of recognised sources to ensure that the chosen partner rating is consistent and appropriate for the risk.

Internal Audit

Due to the size of the business the internal audit process is outsourced to an appropriately qualified third party. For the work undertaken in 2018 this was outsourced to a local accountancy practice.

The program for internal audit to follow was proposed by Senior management with reference to the key business risks identified during the course of the ORSA process and internal risk mapping exercise. The internal audit program is then approved by the head of the Audit and Risk Committee (formerly by the Head of the Finance, Audit and Risk Committee) with timescales and prioritisation guidance being provided.

The internal audit plan is a rolling 3 year programme designed to cover all material risks to the business, its operations and reporting, whilst also allowing for any additional work highlighted as a result of business issues or regulatory requirements to be considered within the scope of the timetable.

In order to maintain the appropriate level of independence Internal audit reporting is undertaken with a direct line of responsibility to the Non-Executive chair of the Audit and Risk committee. The use of third parties in undertaking the work ensures an appropriate degree of separation from the day to day activity of the senior team within the business to ensure objectivity.

Actuarial Function

Due to the nature and lack of complexity within the business, the actuarial function is outsourced to a third party actuarial consulting practice. Oversight of the requirements and deliverables, as well as holding the appropriate head of actuarial function, is shared between the Chief Executive and Finance Director as appropriate, based upon the individuals skills and experience.

Outsourcing

Due to the size of the business a number of key functions have been outsourced in order that the business is able to benefit from appropriate current expertise without incurring the additional overhead that would be required to fulfil the function in house. All current outsourced service providers are located within the United Kingdom.

The outsourcing arrangements are subject to the outsourcing approach policy. Outsourcing is considered appropriate where the business :

- does not have the required knowledge, resources and/or experience to fulfil a specific function from its own staff
- requires additional short term resource
- Deems it is cost effective to outsource a specific service
- Deems it is risk effective to outsource a specific service
- Deems it is a legally or regulatory required arrangement
- Deems it is to achieve a tangible quality outcome with regards a specific project

The following checks are undertaken when appointing an outsourced partner;

- Financial health check
- Trade body
- References
- Appropriate fit and proper for purpose check

Outsourced partners are checked regularly, at a minimum annually, to ensure the arrangement continues to serve the best interests of the company and its customers. All key outsourced arrangements are subject to a formal contract, approved by the Board – where appropriate and signed by at least one executive director.

7. RISK PROFILE

The Board have agreed the following Risk Appetite for Sovereign Health Care.

- Operate within our area of expertise. Any diversification will only take place when we understand the risks and business models
- Growth is profitable and not loss making, although we understand by the nature of our schemes that occasionally claims may run higher than premiums on new business
- New products will be underwritten to be profitable within agreed parameters and timescales
- Quality of delivery will always have greater prominence than quantity of delivery
- Principles of insurance and correct customer morals are above the technicalities of the Terms and Conditions
- We will not carry any long term insurance risks, although we will include mediated modules within our product range
- Our investment strategy is to achieve capital growth and income over the medium to long term through our investments which are additional to our cash deposits
- Reserves will be held as a mixture of cash type deposits and investment funds as agreed by the Board of Directors

Key Risks

Key Customer

The business acknowledges the risk of reliance on a small number of large volume clients and works closely with the relevant customer group to ensure that the offering available continues to meet the requirements. In addition there is an active renewal of supply contract process which serves to highlight potential issues and ensure these are addressed in a timely and appropriate manner.

As a business, the risk created due to the success of the product is not one which we would seek to move away from or limit on a single customer basis. Mitigation is sought through increasing the depth and breadth of the customer base to ensure that a single customer or small group of customers does not represent an unduly large proportion of the forecast income generation plans.

Investment Risk

Our investments are managed by an external specialist investment manager who are listed on the Financial Services Register and authorised and regulated by the FCA. The Board acknowledge that the value of the invested assets reflects the movement in the active recognised financial markets, which can go down as well as up.

The Board recognises the significant influence of the valuation of the Company's investment portfolio on the SCR coverage levels, currently at 297% (2018: 308%). The Board will continue to review and consider the solvency position and coverage levels on a periodic basis, should the ratio drop to 200%, this would trigger the board to consider crystallisation of investment assets in order that the company maintain sufficient liquidity to meet 12 months cost of claims and operational expenses as they fall due.

The Board adopts a low risk appetite by holding high levels of cash or cash equivalents in order to meet any unplanned or catastrophic risks/events. Currently the Board have agreed to hold cash balances equivalent to the greater amount of: a) our Minimum Capital Requirement (MCR) (£5.7m) or b) 12 months forecast claims payments (£7.6m). Note that our MCR is reported quarterly to the PRA as part of our Enhanced Capital Requirement calculation and the current forecast of 12 months claims is £7.6m. Cash is held in a variety of instant access, term and notice accounts in order to achieve the correct balance of liquidity needs and desired investment returns.

Cash investments are also used as a hedge against insurance/operational risk and for liquidity needs or to facilitate a planned programme of investments in either or both equity and fixed income assets.

With regard to the balance of the Company's investment reserves, the Board have set investment objectives that aim to ensure the long term sustainability of the business by achieving capital growth and strong income returns over the medium to long term through the careful management of our investments.

The Board recognises that the allocation of portfolio assets across broadly defined financial asset and sub-asset categories (a mixture of cash and fixed interest investments and investment funds) with varying degrees of risk and return is the most significant determinant of long-term investment returns and portfolio asset value stability. Diversification across and within asset classes is the primary means by which the Board expects the portfolio to avoid undue risk of large losses over long time periods.

It is expected that the Portfolio's actual asset allocation will vary from its target asset allocation as a result of the varying returns earned on its investments in different asset classes. In the view of the Board, Sovereign is an investor with a long term investment horizon and can tolerate the attached short term investment risk to the Portfolio.

The Board accepts the risk that actual returns may vary from objective across short periods of time. The investment manager shall act within a reasonable period of time to evaluate any variations and make recommendations to rebalance the portfolio.

On a periodic basis, independent investment management professionals are approached for current market trends, views on holdings and to act as a sense check and benchmark of the current advisers.

Capital Position Summary

The Board believes that Sovereign Health Care holds sufficient capital to ensure solvency resilience and compliance with regulatory requirements whilst allowing the Company to operate within its agreed risk appetite in order to deliver the agreed strategy and business plan.

The SCR of £22.8m (2018: £19.2m) reflects a significant increase from the requirements under the previous Individual Capital Assessment (ICA) regime which delivered a capital requirement in relation to the underwriting risk. The change in capital requirement is entirely due to the requirement within Solvency II to hold regulatory capital in respect of those assets held that are surplus to the holdings for the underwriting of the business. Essentially, Sovereign are required to hold capital to back the capital we have as a result of past success but not considered under the ICA regime.

When the Health underwriting position is considered, the capital requirement under the Solvency II regime is £2.4m (2018: £2.5m) with the balance of the SCR of £20.4m reflecting the costs of having the additional reserves of c£68m in excess of the £2.4m underwriting requirement.

Risk Profile

The key risks identified by the company are listed below by major category and briefly described below.

Risk Category	Reference No	Description
Insurance	1.1	High rate of claims leading to significant trading loss creating pressure on Solvency margin.
Insurance	1.2	Design of new product leads to claims significantly higher than expected. Flaw in underwriting process.
Insurance	1.3	Government change rate of Insurance Premium Tax (IPT)
Insurance	1.4	Bespoke product's pricing leads to underwriting loss.
Insurance	1.5	Shrinking cash plan market.
Strategy	2.1	Incorrect strategy followed leading to customer losses.
Strategy	2.2	Loss of key customer. Loss of key customer would slow growth and increase costs.
Operational	3.1	Undesired loss of IT system or specialist personnel. New system implementation completed.
Operational	3.2	Loss of key personnel.
Operational	3.3	Solvency II. Cost of ongoing compliance and/or regulator of the view that Sovereign not in compliance.
Operational	3.4	Regulation changes or regulator does not believe Sovereign can comply with requirements. Board loses the confidence of Regulator.
Governance	4.1	Inappropriate Board structure with inadequate mix of skills/knowledge or Board numbers fall below minimum quorate.
Group	5.1	Unable to provide third party products.
Fraud	6.1	Technology problems cause data to become corrupt.
Fraud	6.2	Customers attempt to defraud through inappropriate/deliberately misleading/falsified claims.
Credit Risk	7.1	Existing companies unable to pay Sovereign premiums, or large number of customers cancel policy.
Liquidity	8.1	Cash flow from investments falls dramatically or unexpected corporation tax bill/increase in IPT.
Market	9.1	Significant fall in value of reserves.

Liquidity Risk

Counterparty Liquidity Risk

Debt instruments held with credit institutions, including term cash deposits are managed internally. Balances are placed on deposit for periods of up to 12 months in such a manner to ensure that sufficient funds are always available to meet the short term operational expenditure, investment decisions and any other liabilities as they fall due. Total deposits and cash equivalents of £17.6m (2018: £11.9m) are held with a number of counterparties and different terms. Cash immediately available on call of £10.6m includes cash in hand of £2.5k. At the beginning of the year, due to economic uncertainty surrounding Brexit and USA/China trade deals, the Board felt it prudent to reduce the exposure to market volatility in 2019, rebalancing the investment portfolio to hold approximately 75% in collective funds and 25% in cash and deposits. This active management of the portfolio accounts for the significant increase in deposits and cash equivalents. The company is therefore exposed to risk in relation to the counterparties availability of funds to meet the terms of the deposits as they fall due. This risk is managed through the careful selection of counterparties and the use of credit rating agency view of potential partners and the operation of the counterparty risk policy within the business, limiting the exposure to any specific party and the overall risk at each level of credit rating.

Liquidity Risk

Liquidity risk is the risk that the Company will encounter difficulty in meeting obligations associated with financial liabilities that are settled by delivering cash or another financial asset.

The Company is exposed to liquidity risk in meeting operating costs as represented by the creditors other than technical provisions within the Solvency II balance sheet totalling £1.5m (2018: £1.0m), and in meeting policyholder claims, represented on the year-end statement of financial position by the technical provision balances totalling £1m (2018: £2.9m). Both of these exposures are due within 12 months of the statement of financial position date, and in particular the large majority of claims represented by the technical provisions are generally settled within 3 months. The creditors other than technical provisions includes a contingent liability of £13k representing the net liabilities of a wholly owned subsidiary company.

The Company seeks to mitigate liquidity risk by holding cash reserves which at any one time enable financial liabilities to be met for at least a month.

Credit Risk

The company's exposure to credit risk is not limited to the balances identified in the liquidity risk section, but also covers the carrying value of certain other financial assets, namely contributors' premiums due but not received (included within debtors) of £528k (2018: £515k).

The company is exposed to credit risk through the potential for default on any of the balances due. To mitigate the risk, the company performs appropriate levels of investigation over potential partners, with credit institution deposits in particular being subject to the requirements laid out in the appropriate risk polices.

Emerging Risks

Emerging risks are risks which may develop or which already exist that are difficult to quantify but may have a high loss potential. The board considers the following risks as emerging:

Financial Risks of Climate Change

Climate change, and society's response to it, presents many financial risks. Whilst the financial risk from climate change may crystallise in full over a longer time horizon, they are also becoming apparent now. Financial risks from climate change arise from two primary channels, or 'risk factors', physical and transition risk. After the PRA issued a supervisory statement in April 2019, the Board has considered the financial risks and the associated materiality. The potential physical risk for the group, increased underwriting due to a fluctuation in hospital stays triggered by weather conditions, is deemed to be limited. Claims trends are actively monitored on an ongoing basis to identify any significant change in claims experience which allows prices to be adjusted accordingly, with 30 days' notice to the customer. The potential transition risk has been identified regarding the valuation of collective funds, and the underlying assets invested into sectors sensitive towards a low carbon economy. The Board have requested each fund manager provide a climate change statement for review alongside a sector analysis in order to perform stress testing, this is ongoing. With risks, there are potential opportunities. The company has concentrated efforts in defining a paperless claims journey for our customers, with the view to go live in the first half of 2020. The move away from paper reduces the Group's carbon footprint in addition to realising operational cost efficiencies.

The appropriate director has been allocated the responsibility of managing the financial risks of climate change and their statement of responsibilities have been updated accordingly. These risks identified will be continually monitored across multiple sub groups including:

- Finance
- Audit and Risk
- Compliance and Governance

Coronavirus Risk

Coronavirus (COVID-19) is classed as a pandemic and affecting most countries, including the UK. The Directors have been monitoring the development of the impact of COVID 19 both directly on the Group's business and indirectly through the development of government policy and advice. The main considerations are as follows:

Operational

The Directors have made the decision to implement aspects of the Group's business continuity plan (BCP), specifically requiring staff at all levels and in all functions to work remotely wherever practicable. Communications within the Group are now almost wholly via email, telephone, video conference and messaging applications. The Group's IT facilities are adequate to maintain operations on this basis for the foreseeable future. The Directors are mindful of the differing pressures on individual members of staff, and also of the fact that these pressures change as the position nationally and local develops. The Directors expect that operational changes will continue to be required as the position develops.

Risks underwritten

The Group underwrites the provision of a hospital benefit through the health care cash plans; this risk is mitigated by limiting the number of days that can be claimed in one benefit year. Additionally, the whole book of business is stressed under a pandemic scenario and the Group holds sufficient capital against the health catastrophe risk capital charge of £1.2m.

Investment portfolio

The Group's collective fund investment portfolio is lower than as at the balance sheet date. The Directors do not view this as a permanent drop but continue to keep the position under close review. As part of the investment portfolio, the Group also holds a significant amount of the cash, the Directors are mindful that the credit and liquidity risk is likely to have increased and will continue to monitor closely.

Policyholders

In the event of recessive economic conditions, there will be customers and business partners of the Group who will suffer. The impact on the Group in the short term is likely to be in pressure on debt recovery and a reduction in premiums. Whilst general insurance is not necessarily seen as a discretionary cost, the provision of a health care cash plan is and may result in increased lapses, however conversely, will see a fall of claims incurred. The Directors maintain very close links with the market and will be able to make changes as necessary as the position develops.

Regulators and Forecasts

The Directors will be modelling stressed future scenarios to assess the Group's compliance with regulatory capital requirements in the context of the risk appetite determined by the Board. The Directors recognise that as the foreseeable scenarios change, decisions may need to be reviewed and changed in line with the Group's level of activity.

Furthermore, given the current stock market's volatility, the group has completed a sensitivity analysis on the investments and the impact is as follows:

Solvency Position	December 2018	December 2019	35% drop in equities	30% drop equities	25% drop in equities	
	£000's	£000's	£000's	£000's	£000's	
SCR	19,233	22,794	15,445	16,491	17,538	
MCR	4,808	5,699				
Own Funds	59,306	67,759	51,245	53,604	55,963	
Solvency Ratio	308%	297%	332%	325%	319%	

The Directors will continue to monitor the situation and act where deemed appropriate.

Risk Sensitivity and Solvency II impact

We are strongly capitalised with a Solvency II capital surplus of £45m (2018: £40.1m) representing a solvency cover of 297% (2018: 308%). Capital requirements have decreased by £3.6m as a result of the increase in value of the investment portfolio.

	2019	2018
		£
Own Funds	67,754,923	59,305,445
Solvency Capital Requirement (SCR)	(22,794,053)	(19,232,827)
Solvency II Capital Surplus	44,960,869	40,072,618
Solvency Capital Ratio	297%	308%

The SCR of £22.8m would change by an amount equal or opposite to 19% or less following a:

- 20% rise or fall in equities (surplus would increase by £5.2m/decrease by £5.1m respectively), or
- 100% rise in the volume of insurance underwritten (surplus would move by less than £400k)

8. VALUATION FOR SOLVENCY PURPOSES

The table below sets out, by material asset and liability class, the valuation of each category under both Solvency II and UK GAAP statutory account reported balances.

The assumptions and basis of valuation of each material category of business is considered separately where they differ from the statutory reporting valuation processes. As a general principle the value of a balance sheet item should reflect the amount at which the assets and liabilities could be exchanged between knowledgeable willing parties in an arm's length transaction.

All valuations should be made on a going concern principle, rather than a "fire sale" or insolvency valuation which by the very nature of the approach would deliver higher liability and lower asset values.

		2019	2019
Balance Sheet		Solvency II	Statutory Account
	£	£	£
Intangible assets		0	0
Deferred tax assets		0	0
Property, plant & equipment held for own use		755,000	833,912
Holdings in related undertakings, including participation	S	742,390	10,100
Equities - unlisted		2,519	2,519
Collective Investments Undertakings		50,199,191	50,199,191
Deposits other than cash equivalents		6,934,600	6,123,305
Insurance and intermediaries receivables		527,528	527,528
Cash and cash equivalents		10,681,156	11,492,451
Any other assets, not elsewhere shown		389,335	575,949
Total assets		70,231,719	69,764,955
Best Estimate	845,586		
Risk margin	161,585		
Technical provisions - health (similar to non-life)		1,007,171	1,262,221
Contingent liabilities		12,718	0
Provisions other than technical provisions		108,619	108,619
Deferred tax liabilities		134,729	0
Insurance & intermediaries payables		20,214	20,214
Payables (trade, not insurance)		25,863	25,863
Any other liabilities, not elsewhere shown		1,167,482	1,167,482
Total liabilities		2,476,796	2,584,400
Excess of assets over liabilities		67,754,923	67,180,555

Contingent liabilities reflect the excess of liabilities over assets of the participation in a loss making subsidiary.

The table below details the individual elements of the UK GAAP balance sheet prepared under FRS 102 and how the valuation methodology differs under the valuation basis for the preparation of the Solvency II balance sheet.

Category of Asset	SII Valuation Basis
Deferred Tax Asset	A deferred tax asset or liability arises on the temporary difference between the valuation of assets and liabilities (including technical provisions) for the statutory financial statements. The deferred tax asset reflects the associated reduction in tax liability that would arise on the results for the company should the higher Solvency II best estimate of liability (over the statutory technical provisions) ever be realised.
Intangible Assets	Write down any value to £Nil to reflect estimated fair market value.
Property, Plant and Equipment	Write down any value to £Nil to reflect estimated fair market value.
Holdings in related undertakings, including participations	All participations will be held an adjusted equity valuation on a solvency II basis. No adjustments are made to arrive at the adjusted equity valuation from the UK statutory accounts valuation of participations for Sovereign Health Care as the assets and liabilities of the subsidiaries are either fair value, or deemed to be fair value and no inadmissible assets are held. (where net assets value is negative this is included within contingent liabilities)
Collective investments undertakings and equities	This includes all financial investments except subsidiaries (these are brought in through participations). All investments are measured at fair value with adjustments through the profit and loss. The methodologies applied to determination of fair value holdings are: 1. Listed/quoted investments are carried at market bid value; 2. Where no quoted market price or suitable proxy is available, alternative valuation methods are used in accordance with Article 10 of the Delegated Regulation 2015/35. The vast majority of the assets held are valued using methodology 1. There are 4 methodologies available, however above are shown the 2 adopted.
Financial Receivables inc. Insurance Receivables	This covers: Amounts owed from policyholders. Debtors are reflected at book value which is deemed equivalent to fair value equivalent due to short duration of the assets held. The company operates a provision mechanism for debts in excess of 3 months.

Category of Asset (continued)	SII Valuation Basis
deposits other than cash equivalents	No change in valuation methodology. The presentation under cash and cash equivalents or deposits other than cash equivalents is determined by the ability to withdraw balances within twenty four hours without incurring a penalty (instant access) which differs from FRS102.
Any other assets, not elsewhere shown	Assets are held at fair value or equivalent due to short duration of the assets held.

Category of Liability	SII Valuation Basis
Technical Provisions	Adjustment required to remove the statutory accounting balances and replace with best estimate of liabilities and risk margin balances.
Contingent Liabilities	The balance represents the excess of liabilities over assets of a wholly owned subsidiary that has a negative net asset value.
Other Provisions	Other provisions represent amounts expected to be paid and are held at fair value.
Payables (trade)	Amounts expected to be paid (including taxation), liabilities are reflected at book value which is deemed equivalent to fair value equivalent due to short duration.
Other Liabilities	Amounts expected to be paid not shown elsewhere, liabilities are reflected at book value which is deemed equivalent to fair value equivalent due to short duration.

UK GAAP to Solvency II Balance sheet walk

The table below identifies the key reclassifications and changes in valuation (using the methodology described above) that move the Company from its reported UK GAAP Report and Accounts Retained Earning to the Solvency II Own Funds.

	2019		2018			
	£	£	£	£	£	£
UK Statutory Retained Earnings			67,180,555			60,454,421
Deferred Tax Asset	0			59,809		
Participations	732,290			660,194		
Transfer out of cash and cash equivalents	(811,295)			(2,856,837)		
Transfer of cash into deposits other than cash and cash equivalents	811,295			2,856,837		
Change in valuation basis of other assets	(265,526)			(254,016)		
Change in assets		466,764			465,987	
Removal to technical provisions	1,262,221			1,308,189		
Best Estimate liabilities	(845,586)			(2,602,281)		
Risk margin	(161,585)			(314,784)		
Change in valuation basis of other liabilities	(12,718)			(5,736)		
Deferred Tax Liabilites	(134,729)					
Change in liabilities		107,604			(1,614,613)	
Net change			574,368			(1,148,626)
Solvency II Own Funds			67,754,923			59,305,795

Technical Provisions

The technical provisions comprise two elements the best estimate of current liabilities and a Solvency II risk margin. Both balances are shown in the earlier balance sheet comparison of UK statutory accounts and Solvency II balance sheet values.

Both the best estimate technical provision and risk margin contain an in built level of uncertainty within the calculation of the balance due to the estimated nature of the potential future liabilities of the business. Given the relatively small value of the best estimate technical provisions within the context of the total SCR and the volume of historical data available, the levels of uncertainty within the balance are deemed to be low.

The best estimate of future liabilities has been developed over time to include our expected nominal value of net future cashflows for claims incurred within the underwriting period. This balance excludes the element of prudence that is contained within the UK GAAP balance. The best estimate also includes our estimate of claims handling costs for the business over the period over which policyholders are entitled to make claims for events that have occurred at the balance sheet date.

The net cashflows are calculated using projected payment patterns for gross claims and any associated recoveries. The patterns utilised have been generated using the historical trend data for the line of business. Due to the short tail nature of the insurance business the immaterial impact of discounting the future cashflows has been removed.

Within the calculation of the best estimate of the liabilities there remain some inherent uncertainties within the calculation. Where items are uncertain historical data has been referenced to obtain a suitable estimate for use within the calculation. Within the technical provisions as calculated, such uncertainties were identified in relation to renewal rates, lapse rates, medical inflation (and therefore the claims loss ratio) and future claims instance rates.

In calculating the risk margin element of the technical provisions we have utilised the standard formula to calculate the SCR of the business and applied a prescribed market cost of capital at 6% to the balance in order to arrive at an estimate of the premium an alternative provider would require in order to fund the capital requirement of the business as a whole.

When calculating the SCR for the business, the company has taken the decision not to apply the optional transitional arrangements for the risk charge on the equity held. This decision was taken in light of the capital strength of the business compared to the capital requirement as calculated under the standard formula.

In the calculation of the Best Estimate of the liabilities no allowance has been made for any of the transitional adjustments set out in the Delegated acts. We have made no adjustment for matching or volatility in the risk free rate or any transitional adjustments to overall technical provisions.

The Risk margin is the cost of holding the SCR over the lifetime of the insurance book of business. This cost is determined by applying the prescribed cost of capital at 6% to the projected SCR, excluding market risk, over the life of the insured policies as at 31 December and discounting this balance at the risk free rate.

When viewing the difference between the UK Statutory Balance sheet value and the Solvency II technical provisions the key differences relate to:

- Replacement of unearned premium reserve with best estimate of future premium income;
- Solvency II Risk margin; and
- Requirement to hold reserves to meet the costs of processing claims in the subsequent period

When considering the overall value of the technical provisions the business has viewed any events that may fall outside of the standard modelling of our required provisions to meet future insurance liabilities (Events not in Data) and concluded that these values are immaterial.

9. CAPITAL MANAGEMENT

Capital management focuses on two main elements:

- Ensuring that the company holds sufficient capital to ensure coverage of regulatory capital requirements (Minimum Capital Requirement (MCR) and SCR) over the foreseeable planning horizon (currently a 3 yearly cycle); and
- Optimisation of the quality of capital available (as all capital currently held is historical retained earnings, other than deferred tax assets, this is the highest quality available under Solvency II).

Sovereign Health Care's Own Funds remain a combination the historical retained earnings (Tier 1 Capital), combined with the deferred tax impact of the 1 in 200 shock on equity investments (Tier 3 Capital).

Reconciliation reserve	2019	2018
	£	£
Excess of assets over liabilities Other basic own fund items	67,754,923	59,305,795 (59,809)
Reconciliation reserve	67,754,923	59,245,986

Minimum Capital Requirement and Solvency Capital Requirement

Sovereign Health Care fully complies with the Standard Formula in the calculation of both the MCR and SCR. No material simplified methods or undertaking specific parameters have been used in the calculation of either the MCR or SCR. A detailed review of the assumptions within the model were undertaken and these were found to be appropriate for the firm. Set out below is a summary of our Retained Earnings/Own Funds, the MCR and SCR together with coverage ratios:

Own Funds/Retained Earnings	Solvency II	UK GAAP	Appendix Reference
	£	£	
At 31 December 2019	67,754,923	67,180,555	s.23.01.b
Minimum Capital Requirement	5,698,513		s.23.01.b
Solvency Capital Requirement	22,794,053		s.23.01.b/s.25.01.b
SCR coverage ratio	297%		s.23.01.b

The MCR, calculated using the standard formula, is detailed below:

Overall MCR calculation	2019	2018	Appendix Reference
	£	£	
Linear MCR	550,252	636,670	s.28.01.b
SCR	22,794,053	19,232,827	s.28.01.b
MCR cap	10,257,324	8,654,772	s.28.01.b
MCR floor	5,698,513	4,808,207	s.28.01.b
Combined MCR	5,698,513	4,808,207	s.28.01.b
Absolute floor of the MCR	2,153,325	2,221,825	s.28.01.b
Minimum Capital Requirement	5,698,513	4,808,207	

The SCR, calculated using the standard formula, detailed below:

Category			31-Dec-19		31-Dec-18
		Risk Amount	Diversif. Factor Cap	ital Requirements	
Risk Component					
Basic Operational Risk Charge		327,315		327,315	329,346
Interest Rate Risk	36,808		(33,622)	3,186	2,943
Equity Risk	18,325,577		(1,024,154)	17,301,423	16,846,233
Property Risk	188,750		(50,371)	138,379	137,431
Spread Risk	0		0	0	33,435
Currency Risk	7,292,741		(3,244,322)	4,048,419	4,504,573
Concentration Risk	0		0	0	13
Market Risk		25,843,876	(4,352,469)	21,491,407	21,524,629
Counterparty Risk		905,903	(25,240)	880,663	711,277
Health Underwriting Risk		3,009,414	(607,641)	2,401,773	2,523,028
Overall Diversification			(2,307,105)	(2,307,105)	(2,266,999)
Solvency Capital Requirement		30,086,508	(7,292,455)	22,794,053	22,821,281
Loss absorbing impact of Deferred Tax				0	0
Solvency Capital Requirement	_	30,086,508	(7,292,455)	22,794,053	22,821,281

Use of Duration based Equity Risk Sub module in the calculation of the SCR

The duration based equity risk sub module has not been used in the calculation of the SCR.

Difference between Standard Formula and any Internal Model used

No internal or partial internal model has been used in the calculation of the SCR.

Non Compliance with MCR and SCR

The company has maintained Own Funds in excess of the MCR and the SCR throughout the reporting period.

APPENDIX 1 – SOLVENCY AND FINANCIAL CONDITION REPORT REQUIRED TEMPLATES

Sovereign Health Care

Solvency and Financial Condition Report

Disclosures

31 December **2019**

(Monetary amounts in GBP thousands)

General information

Undertaking name
Undertaking identification code
Type of code of undertaking
Type of undertaking
Country of authorisation
Language of reporting
Reporting reference date
Currency used for reporting
Accounting standards
Method of Calculation of the SCR
Matching adjustment
Volatility adjustment

Sovereign Health Care
213800PGKJQYRABOJQ62
LEI
Non-life undertakings
GB
en
31 December 2019
GBP
Local GAAP
Standard formula
No use of matching adjustment
No use of volatility adjustment
No use of transitional measure on the risk-free interest rate
No use of transitional measure on technical provisions

List of reported templates

S.02.01.02 - Balance sheet

S.05.01.02 - Premiums, claims and expenses by line of business

S.05.02.01 - Premiums, claims and expenses by country

Transitional measure on the risk-free interest rate Transitional measure on technical provisions

S.17.01.02 - Non-Life Technical Provisions

S.19.01.21 - Non-Life insurance claims

S.23.01.01 - Own Funds

S.25.01.21 - Solvency Capital Requirement - for undertakings on Standard Formula

S.28.01.01 - Minimum Capital Requirement - Only life or only non-life insurance or reinsurance activity

S.02.01.02

Balance sheet

Assets R0030 Intangible assets R0040 Perfered tax assets R0050 Persion benefit surplus R0060 Property, plant & equipment held for own use R0070 Investments (other than assets held for index-linked and unit-linked contracts) R0070 Holdings in related undertakings, including participations R0070 Equities R0110 Equities - listed R0120 Equities - unlisted R0120 Equities - unlisted R0120 Equities - unlisted R0130 Bonds R0140 Government Bonds R0160 Structured notes R0170 Collateralised securities R0170 Collateralised securities R0170 Deprivatives R0200 Deposits other than cash equivalents R0201 Other investments R0201 Assets held for index-linked and unit-linked contracts R0202 Assets held for index-linked and unit-linked contracts R0203 Loans and mortgages R0204 Loans and mortgages to individuals R0205 Chere rooverables from: R0207 Reinsurance recoverables from: R0208 Non-life and health similar to non-life R0300 Life index-linked and unit-linked and unit-linked and unit-linked Life and health similar to life, excluding index-linked and unit-linked Life index-linked and unit-linked Life index-linked and unit-linked and unit-linked R0300 Life index-linked and unit-linked and unit-linked Life index-linked and unit-linked and unit-linked R0300 Life index-linked and unit-linked and unit-linked R0301 Life excluding health Health similar to non-life R0300 Room shares (field directly) R0300 Room shares (field directly) R0400 Amounts due in respect of own fund items or initial fund called up but not yet paid in R0400 Amounts due in respect of own fund items or initial fund called up but not yet paid in R0400 Amounts due in respect of own fund items or initial fund called up but not yet paid in R0400 Amounts due in respect of own fund items or initial fund called up but not yet paid in R0400 Amounts due in respect of own fund items or initial fund called up but not yet paid in R0400 Amounts due in respect of own fund items or initial fund called up but not yet paid in R0400 Amounts			Value
Persion benefit surplus Persion benefit surplus Persion benefit surplus 755			C0010
R0050 Pension benefit surplus Property, plant & equipment held for own use Property, plant & equipment held for own use 9755 R0080 Property (other than assets held for index-linked and unit-linked contracts) 57,879 R0080 Property (other than for own use) 0 R0090 Holdings in related undertakings, including participations 742 R0100 Equities R0110 Equities - listed R0120 Equities - unlisted R0120 Equities - unlisted R0130 Bonds			
Property, plant & equipment held for own use			
Investments (other than assets held for index-linked and unit-linked contracts) 57,879			
R0080 Property (other than for own use) 70 R0090 Holdings in related undertakings, including participations 742 R0110 Equities - listed 3 R0110 Equities - unlisted 3 R0130 Bonds 0 R0140 Government Bonds 0 R0150 Corporate Bonds 0 R0160 Structured notes 0 R0170 Collateralised securities 0 R0180 Collective Investments 0 R0180 Collective Investments 6,935 R0210 Deposits other than cash equivalents 6,935 R0210 Other investments 0 R0220 Assets held for index-linked and unit-linked contracts 0 R02210 Other investments 0 R02220 Loans and mortgages 0 R0231 Loans and mortgages to individuals 0 R0240 Loans and mortgages to individuals 0 R0250 Loans and mortgages to individuals 0 R0260			
R0090 Holdings in related undertakings, including participations 742 R0110 Equities - listed 3 R0120 Equities - unlisted 3 R0130 Bonds 0 R0140 Government Bonds 0 R0150 Corporate Bonds 0 R0160 Structured notes 0 R0170 Collateralised securities 0 R0180 Collective Investments Undertakings 50,199 R0190 Derivatives 50,199 R0200 Deposits other than cash equivalents 6,935 R0210 Other investments 0 R0210 Other investments 0 R0210 Deposits other than cash equivalents 0 R0210 Other investments 0 R0210 Other investments 0 R0210 Loans and mortgages 0 R0210 Loans and mortgages 0 R0220 Loans and mortgages to individuals 0 R0250 Non-life and health similar to non-life <		,	57,879
R0110 Equities 3 3 1 1 1 1 1 1 1 1			
R0110 Equities · listed R0120 Equities · unlisted R0131 Bonds R0130 Bonds R0140 Government Bonds Corporate Bonds R0150 Corporate Bonds R0160 Structured notes Collateralised securities R0170 Collateralised securities R0180 Collective Investments Undertakings R0190 Derivatives R0200 Deposits other than cash equivalents R0210 Other investments R0210 Other investments R0210 Loans and mortgages R0240 Loans on policies R0250 Loans and mortgages R0260 Other loans and mortgages R0270 Reinsurance recoverables from: R0280 Non-life and health similar to non-life R0310 Life and health similar to non-life R0310 Life excluding health R0310 Life excluding health and index-linked and unit-linked Life index-linked and unit-linked R0310 Life excluding health and index-linked and unit-linked Life index-linked and unit-linked R0310 Life excluding health and index-linked and unit-linked Life index-linked and unit-linked R0310 Insurance and intermediaries receivables R0310 R0350 Deposits to cedants R0360 Insurance receivables R0370 Reinsurance receivables R0380 Receivables (trade, not insurance) R0380 Receivables (trade, not insurance) R0390 Own shares (held directly) R0400 Amounts due in respect of own fund items or initial fund called up but not yet paid in R0410 Cash and cash equivalents			
R0130 Equities - unlisted 3 R0130 Bonds 0 R0140 Government Bonds 0 R0150 Corporate Bonds 0 R0160 Structured notes 0 R0170 Collateralised securities 0 R0180 Collective Investments Undertakings 50,199 R0190 Derivatives 50 R0200 Deposits other than cash equivalents 6,935 R0210 Other investments Undertakings 0 R0220 Assets held for index-linked and unit-linked contracts 0 R0230 Loans and mortgages 0 R0240 Loans on policies 0 R0240 Loans and mortgages 0 R0250 Loans and mortgages 0 R0260 Other loans and mortgages 0 R0270 Reinsurance recoverables from: 0 R0280 Non-life and health similar to non-life 0 R0300 Health similar to non-life 0 R0310 Life and health similar to life, excluding index-linked and unit-linked 0 R0310 Life index-linked and unit-linked 0 R0320 Health similar to life 0 R0330 Life index-linked and unit-linked 0 R0340 Life index-linked and unit-linked 0 R0350 Deposits to cedants 0 R0360 Insurance and intermediaries receivables 0 R0370 Receivables (trade, not insurance) 0 R0380 Receivables (trade, not insurance) 0 R0380 Receivables (trade, not insurance) 0 R0390 Own shares (held directly) 0 R0410 Cash and cash equivalents 10,681 R0410 Cash and cash equivalents 10,681 R0410 Cash and cash equivalents 10,681 R0410 Any other assets, not elsewhere shown 389	R0100	Equities	3
R0130 Bonds 0 0 0 0 0 0 0 0 0	R0110	Equities - listed	
R0140 Government Bonds 0 R0150 Corporate Bonds 0 R0160 Structured notes 0 R0170 Collateralised securities 0 R0180 Collective Investments Undertakings 50,199 R0190 Derivatives	R0120	Equities - unlisted	3
R0150 Corporate Bonds 0 R0160 Structured notes 0 R0170 Collateralised securities 0 R0180 Collective Investments Undertakings 50,199 R0190 Derivatives 5 R0210 Other investments Onder than cash equivalents 6,935 R0211 Other investments	R0130	Bonds	0
R0160 Structured notes 0 0 R0170 Collateralised securities 0 0 R0180 Collective Investments Undertakings 50,199 Derivatives	R0140	Government Bonds	0
R0170Collateralised securities0R0180Collective Investments Undertakings50,199R0190Derivatives50,199R0200Deposits other than cash equivalents6,935R0210Other investments0R0220Assets held for index-linked and unit-linked contracts	R0150	Corporate Bonds	0
R0170Collateralised securities0R0180Collective Investments Undertakings50,199R0190Derivatives50,199R0200Deposits other than cash equivalents6,935R0210Other investments0R0220Assets held for index-linked and unit-linked contracts	R0160	Structured notes	0
R0190 Derivatives R0200 Deposits other than cash equivalents R0210 Other investments R0220 Assets held for index-linked and unit-linked contracts R0230 Loans and mortgages R0240 Loans on policies R0250 Loans and mortgages to individuals R0260 Other loans and mortgages R0270 Reinsurance recoverables from: R0280 Non-life and health similar to non-life R0300 Health similar to non-life R0310 Life and health similar to life, excluding index-linked and unit-linked R0320 Health similar to life R0330 Life excluding health and index-linked and unit-linked R0340 Life index-linked and unit-linked R0340 Life index-linked and unit-linked R0350 Deposits to cedants R0360 Insurance and intermediaries receivables R0370 Reinsurance receivables R0380 Receivables (trade, not insurance) R0390 Own shares (held directly) R0400 Amounts due in respect of own fund items or initial fund called up but not yet paid in R0410 Cash and cash equivalents R0420 Any other assets, not elsewhere shown R0420 Any other assets, not elsewhere shown R0420 Assets held for index-linked and unit-linked rotated and		Collateralised securities	0
R0190 Derivatives R0200 Deposits other than cash equivalents R0210 Other investments R0220 Assets held for index-linked and unit-linked contracts R0230 Loans and mortgages R0240 Loans on policies R0250 Loans and mortgages to individuals R0260 Other loans and mortgages R0270 Reinsurance recoverables from: R0280 Non-life and health similar to non-life R0300 Health similar to non-life R0310 Life and health similar to life, excluding index-linked and unit-linked R0320 Health similar to life R0330 Life excluding health and index-linked and unit-linked R0340 Life index-linked and unit-linked R0340 Life index-linked and unit-linked R0350 Deposits to cedants R0360 Insurance and intermediaries receivables R0370 Reinsurance receivables R0380 Receivables (trade, not insurance) R0390 Own shares (held directly) R0400 Amounts due in respect of own fund items or initial fund called up but not yet paid in R0410 Cash and cash equivalents R0420 Any other assets, not elsewhere shown R0420 Any other assets, not elsewhere shown R0420 Assets held for index-linked and unit-linked rotated and	R0180	Collective Investments Undertakings	50,199
R0210 Other investments 0 R0220 Assets held for index-linked and unit-linked contracts 0 R0230 Loans and mortgages 0 R0240 Loans and mortgages to individuals 0 R0250 Loans and mortgages 0 R0260 Other loans and mortgages 0 R0270 Reinsurance recoverables from: 0 R0280 Non-life and health similar to non-life 0 R0300 Health similar to non-life 0 R0310 Life and health similar to life, excluding index-linked and unit-linked 0 R0320 Health similar to life 0 R0330 Life excluding health and index-linked and unit-linked 0 R0340 Life index-linked and unit-linked 0 R0340 Life index-linked and unit-linked 0 R0350 Deposits to cedants 0 R0360 Insurance and intermediaries receivables 528 R0370 Reinsurance receivables 0 R0380 Receivables (trade, not insurance) 0 R0400 Amounts due in respect of own fund items or initial fund called up but not yet paid in 0 R0410 Cash and cash equivalents 10,681 R0420 Any other assets, not elsewhere shown <td>R0190</td> <td></td> <td></td>	R0190		
R0210 Other investments 0 R0220 Assets held for index-linked and unit-linked contracts 0 R0230 Loans and mortgages 0 R0240 Loans and mortgages to individuals 0 R0250 Loans and mortgages 0 R0260 Other loans and mortgages 0 R0270 Reinsurance recoverables from: 0 R0280 Non-life and health similar to non-life 0 R0300 Health similar to non-life 0 R0310 Life and health similar to life, excluding index-linked and unit-linked 0 R0320 Health similar to life 0 R0330 Life excluding health and index-linked and unit-linked 0 R0340 Life index-linked and unit-linked 0 R0340 Life index-linked and unit-linked 0 R0350 Deposits to cedants 0 R0360 Insurance and intermediaries receivables 528 R0370 Reinsurance receivables 0 R0380 Receivables (trade, not insurance) 0 R0400 Amounts due in respect of own fund items or initial fund called up but not yet paid in 0 R0410 Cash and cash equivalents 10,681 R0420 Any other assets, not elsewhere shown <td>R0200</td> <td>Deposits other than cash equivalents</td> <td>6,935</td>	R0200	Deposits other than cash equivalents	6,935
R0230 Loans and mortgages 0 R0240 Loans on policies 0 R0250 Loans and mortgages to individuals 0 R0260 Other loans and mortgages Reinsurance recoverables from: 0 R0280 Non-life and health similar to non-life 0 R0290 Non-life excluding health 0 R0300 Health similar to non-life 0 R0310 Life and health similar to life, excluding index-linked and unit-linked 0 R0320 Health similar to life 0 R0330 Life excluding health and index-linked and unit-linked 0 R0340 Life index-linked and unit-linked 0 R0350 Deposits to cedants 0 R0360 Insurance and intermediaries receivables 528 R0370 Reinsurance receivables 528 R0380 Receivables (trade, not insurance) 0 R0410 Cash and cash equivalents 10,681 R0420 Any other assets, not elsewhere shown 389	R0210		0
R0240 Loans on policies R0250 Loans and mortgages to individuals R0260 Other loans and mortgages R0270 Reinsurance recoverables from: R0280 Non-life and health similar to non-life R0290 Non-life excluding health R0300 Health similar to non-life R0310 Life and health similar to life, excluding index-linked and unit-linked R0320 Health similar to life R0330 Life excluding health and index-linked and unit-linked Life index-linked and unit-linked Life index-linked and unit-linked R0340 Life index-linked and unit-linked R0350 Deposits to cedants R0360 Insurance and intermediaries receivables R0370 Reinsurance receivables R0380 Receivables (trade, not insurance) R0390 Own shares (held directly) R0400 Amounts due in respect of own fund items or initial fund called up but not yet paid in R0410 Cash and cash equivalents R0420 Any other assets, not elsewhere shown 0	R0220	Assets held for index-linked and unit-linked contracts	
R0250 Loans and mortgages to individuals R0260 Other loans and mortgages R0270 Reinsurance recoverables from: R0280 Non-life and health similar to non-life R0290 Non-life excluding health R0300 Health similar to non-life R0310 Life and health similar to life, excluding index-linked and unit-linked R0320 Health similar to life R0330 Life excluding health and index-linked and unit-linked Life index-linked and unit-linked R0340 Life index-linked and unit-linked R0350 Deposits to cedants R0360 Insurance and intermediaries receivables R0370 Reinsurance receivables R0380 Receivables (trade, not insurance) R0390 Own shares (held directly) R0400 Amounts due in respect of own fund items or initial fund called up but not yet paid in R0410 Cash and cash equivalents R0420 Any other assets, not elsewhere shown R0360	R0230	Loans and mortgages	0
R0260 Other loans and mortgages R0270 Reinsurance recoverables from: R0280 Non-life and health similar to non-life R0290 Non-life excluding health R0300 Health similar to non-life R0310 Life and health similar to life, excluding index-linked and unit-linked R0320 Health similar to life R0330 Life excluding health and index-linked and unit-linked R0340 Life index-linked and unit-linked R0350 Deposits to cedants R0360 Insurance and intermediaries receivables R0370 Reinsurance receivables R0380 Receivables (trade, not insurance) R0390 Own shares (held directly) R0400 Amounts due in respect of own fund items or initial fund called up but not yet paid in R0410 Cash and cash equivalents 10,681 R0420 Any other assets, not elsewhere shown	R0240	Loans on policies	0
R0260 Other loans and mortgages R0270 Reinsurance recoverables from: R0280 Non-life and health similar to non-life R0290 Non-life excluding health R0300 Health similar to non-life R0310 Life and health similar to life, excluding index-linked and unit-linked R0320 Health similar to life R0330 Life excluding health and index-linked and unit-linked R0340 Life index-linked and unit-linked R0350 Deposits to cedants R0360 Insurance and intermediaries receivables R0370 Reinsurance receivables R0380 Receivables (trade, not insurance) R0390 Own shares (held directly) R0400 Amounts due in respect of own fund items or initial fund called up but not yet paid in R0410 Cash and cash equivalents 10,681 R0420 Any other assets, not elsewhere shown	R0250	Loans and mortgages to individuals	
R0270 Reinsurance recoverables from: R0280 Non-life and health similar to non-life R0290 Non-life excluding health R0300 Health similar to non-life R0310 Life and health similar to life, excluding index-linked and unit-linked R0320 Health similar to life R0330 Life excluding health and index-linked and unit-linked Life index-linked and unit-linked R0340 Life index-linked and unit-linked R0350 Deposits to cedants R0360 Insurance and intermediaries receivables R0370 Reinsurance receivables R0380 Receivables (trade, not insurance) R0390 Own shares (held directly) R0400 Amounts due in respect of own fund items or initial fund called up but not yet paid in R0410 Cash and cash equivalents Any other assets, not elsewhere shown R0280 Reinsurance receivables (10,681) R0420 Any other assets, not elsewhere shown	R0260		
R0290 Non-life excluding health R0300 Health similar to non-life R0310 Life and health similar to life, excluding index-linked and unit-linked R0320 Health similar to life R0330 Life excluding health and index-linked and unit-linked R0340 Life index-linked and unit-linked R0350 Deposits to cedants R0360 Insurance and intermediaries receivables R0370 Reinsurance receivables R0370 Receivables (trade, not insurance) R0390 Own shares (held directly) R0400 Amounts due in respect of own fund items or initial fund called up but not yet paid in R0410 Cash and cash equivalents R0420 Any other assets, not elsewhere shown 0 0 0 1 1 1 1 1 1 1 1 1 1	R0270		0
R0300 Health similar to non-life R0310 Life and health similar to life, excluding index-linked and unit-linked R0320 Health similar to life R0330 Life excluding health and index-linked and unit-linked R0340 Life index-linked and unit-linked R0350 Deposits to cedants R0360 Insurance and intermediaries receivables R0370 Reinsurance receivables R0370 Receivables (trade, not insurance) R0390 Own shares (held directly) R0400 Amounts due in respect of own fund items or initial fund called up but not yet paid in R0410 Cash and cash equivalents R0420 Any other assets, not elsewhere shown 0 0 0 10 10 10 10 10 10 10 10 10 10 10	R0280	Non-life and health similar to non-life	0
R0300 Health similar to non-life R0310 Life and health similar to life, excluding index-linked and unit-linked R0320 Health similar to life R0330 Life excluding health and index-linked and unit-linked R0340 Life index-linked and unit-linked R0350 Deposits to cedants R0360 Insurance and intermediaries receivables R0370 Reinsurance receivables R0370 Receivables (trade, not insurance) R0390 Own shares (held directly) R0400 Amounts due in respect of own fund items or initial fund called up but not yet paid in R0410 Cash and cash equivalents R0420 Any other assets, not elsewhere shown 0 0 0 10 10 10 10 10 10 10 10 10 10 10	R0290	Non-life excluding health	0
R0310 Life and health similar to life, excluding index-linked and unit-linked R0320 Health similar to life R0330 Life excluding health and index-linked and unit-linked R0340 Life index-linked and unit-linked R0350 Deposits to cedants R0360 Insurance and intermediaries receivables R0370 Reinsurance receivables R0380 Receivables (trade, not insurance) R0390 Own shares (held directly) R0400 Amounts due in respect of own fund items or initial fund called up but not yet paid in R0410 Cash and cash equivalents R0420 Any other assets, not elsewhere shown			
R0320 Health similar to life R0330 Life excluding health and index-linked and unit-linked R0340 Life index-linked and unit-linked R0350 Deposits to cedants R0360 Insurance and intermediaries receivables R0370 Reinsurance receivables R0380 Receivables (trade, not insurance) R0390 Own shares (held directly) R0400 Amounts due in respect of own fund items or initial fund called up but not yet paid in R0410 Cash and cash equivalents R0420 Any other assets, not elsewhere shown R0380 Receivables (trade, not insurance) R0490 Amounts due in respect of own fund items or initial fund called up but not yet paid in R0410 Cash and cash equivalents R0420 Any other assets, not elsewhere shown		·	
R0330 Life excluding health and index-linked and unit-linked R0340 Life index-linked and unit-linked R0350 Deposits to cedants R0360 Insurance and intermediaries receivables R0370 Reinsurance receivables R0380 Receivables (trade, not insurance) R0390 Own shares (held directly) R0400 Amounts due in respect of own fund items or initial fund called up but not yet paid in R0410 Cash and cash equivalents R0420 Any other assets, not elsewhere shown			
R0340 Life index-linked and unit-linked R0350 Deposits to cedants R0360 Insurance and intermediaries receivables R0370 Reinsurance receivables R0380 Receivables (trade, not insurance) R0390 Own shares (held directly) R0400 Amounts due in respect of own fund items or initial fund called up but not yet paid in R0410 Cash and cash equivalents R0420 Any other assets, not elsewhere shown	R0330		
R0350 Deposits to cedants R0360 Insurance and intermediaries receivables R0370 Reinsurance receivables R0380 Receivables (trade, not insurance) R0390 Own shares (held directly) R0400 Amounts due in respect of own fund items or initial fund called up but not yet paid in R0410 Cash and cash equivalents R0420 Any other assets, not elsewhere shown 0 10,681			
R0360 Insurance and intermediaries receivables R0370 Reinsurance receivables R0380 Receivables (trade, not insurance) R0390 Own shares (held directly) R0400 Amounts due in respect of own fund items or initial fund called up but not yet paid in R0410 Cash and cash equivalents R0420 Any other assets, not elsewhere shown 528 528 528 528 620 621 622 623 624 625 626 627 628 629 629 620 620 620 620 620 620			0
R0370 Reinsurance receivables R0380 Receivables (trade, not insurance) R0390 Own shares (held directly) R0400 Amounts due in respect of own fund items or initial fund called up but not yet paid in R0410 Cash and cash equivalents R0420 Any other assets, not elsewhere shown Section 10,681		•	528
R0380 Receivables (trade, not insurance) R0390 Own shares (held directly) R0400 Amounts due in respect of own fund items or initial fund called up but not yet paid in R0410 Cash and cash equivalents R0420 Any other assets, not elsewhere shown R0380			
R0390 Own shares (held directly) R0400 Amounts due in respect of own fund items or initial fund called up but not yet paid in R0410 Cash and cash equivalents R0420 Any other assets, not elsewhere shown 10,681 389			
R0400 Amounts due in respect of own fund items or initial fund called up but not yet paid in R0410 Cash and cash equivalents R0420 Any other assets, not elsewhere shown 389			
R0410 Cash and cash equivalents 10,681 R0420 Any other assets, not elsewhere shown 389			0
R0420 Any other assets, not elsewhere shown 389			10,681
		·	
KU300 TOTAL 455615	R0500	Total assets	70,232

Solvency II value

S.02.01.02 Balance sheet

		Solvency II value
	Liabilities	C0010
R0510	Technical provisions - non-life	1,007
R0520	Technical provisions - non-life (excluding health)	0
R0530	TP calculated as a whole	0
R0540	Best Estimate	0
R0550	Risk margin	0
R0560	Technical provisions - health (similar to non-life)	1,007
R0570	TP calculated as a whole	0
R0580	Best Estimate	846
R0590	Risk margin	162
R0600	Technical provisions - life (excluding index-linked and unit-linked)	0
R0610	Technical provisions - health (similar to life)	0
R0620	TP calculated as a whole	
R0630	Best Estimate	
R0640	Risk margin	
R0650	Technical provisions - life (excluding health and index-linked and unit-linked)	0
R0660	TP calculated as a whole	
R0670	Best Estimate	
R0680	Risk margin	
R0690	Technical provisions - index-linked and unit-linked	0
R0700	TP calculated as a whole	
R0710	Best Estimate	
R0720	Risk margin	
R0740	Contingent liabilities	13
R0750	Provisions other than technical provisions	109
R0760	Pension benefit obligations	
R0770	Deposits from reinsurers	107
R0780	Deferred tax liabilities	135
R0790	Derivatives	
R0800 R0810	Debts owed to credit institutions Financial liabilities other than debts owed to credit institutions	
R0820	Insurance & intermediaries payables	20
R0830		20
	Payables (trade, not insurance)	26
R0850	Subordinated liabilities	0
R0860	Subordinated liabilities not in BOF	
R0870	Subordinated liabilities in BOF	0
R0880	Any other liabilities, not elsewhere shown	1,167
R0900	Total liabilities	2,477
		_,
R1000	Excess of assets over liabilities	67,755

\$.05.01.02

Premiums, claims and expenses by line of business

Non-life

	Medical expense insurance	Income protection insurance	Workers' compensation insurance	Motor vehicle liability insurance	Other motor insurance	Marine, aviation and transport insurance	Fire and other damage to property insurance	General liability insurance	Credit and suretyship insurance	Legal expenses insurance	Assistance	Misc. financial loss	Health	Casualty	Marine, aviation and transport	Property	Total	
	C0010	C0020	C0030	C0040	C0050	C0060	C0070	C0080	C0090	C0100	C0110	C0120	C0130	C0140	C0150	C0160	C0200	
Premiums written																		
R0110 Gross - Direct Business	10,862																10,862	
R0120 Gross - Proportional reinsurance accepted																	0	
R0130 Gross - Non-proportional reinsurance accepted																	0	
R0140 Reinsurers' share																	0	
R0200 Net	10,862																10,862	
Premiums earned																		
R0210 Gross - Direct Business	10,911																10,911	
R0220 Gross - Proportional reinsurance accepted																	0	
R0230 Gross - Non-proportional reinsurance accepted																	0	
R0240 Reinsurers' share																	0	
R0300 Net	10,911																10,911	
Claims incurred											1							
R0310 Gross - Direct Business	7,652																7,652	
R0320 Gross - Proportional reinsurance accepted																		
R0330 Gross - Non-proportional reinsurance accepted											,						0	
R0340 Reinsurers' share	7.50																7.450	
R0400 Net	7,652																7,652	
Changes in other technical provisions R0410 Gross - Direct Business	-4				1				1				_				4	
R0420 Gross - Proportional reinsurance accepted	4																-4	
R0430 Gross - Non-proportional reinsurance accepted																	0	
R0440 Reinsurers' share																		
R0500 Net	-4																-4	
											-							
R0550 Expenses incurred	3,814																3,814	
R1200 Other expenses																	2.044	
R1300 Total expenses																	3,814	

Line of Business for: non-life insurance and reinsurance obligations (direct business and accepted proportional reinsurance)

Line of business for: accepted non-proportional reinsurance

S.05.02.01 Premiums, claims and expenses by country

Non-life

		C0010	C0020	C0030	C0040	C0050	C0060	C0070
		Home Country	Top 5 countries (by amount of gross pronglife obligations		Top 5 countries (l premiums wri oblig	Total Top 5 and home country	
R0010								,
		C0080	C0090	C0100	C0110	C0120	C0130	C0140
	Premiums written	20000	20070	C0100	COTTO	C0120	C0130	C0140
R0110	Gross - Direct Business	10,862						10,862
R0120	Gross - Proportional reinsurance accepted	, in the second						0
R0130	Gross - Non-proportional reinsurance accepted							0
R0140	Reinsurers' share							0
R0200	Net	10,862						10,862
	Premiums earned							
R0210	Gross - Direct Business	10,911						10,911
R0220	·							0
R0230								0
R0240	Reinsurers' share							0
R0300		10,911						10,911
	Claims incurred							
	Gross - Direct Business	7,652						7,652
R0320								0
R0330	Gross - Non-proportional reinsurance accepted							0
R0340	Reinsurers' share							0
R0400		7,652						7,652
D0440	Changes in other technical provisions Gross - Direct Business	4		1			I	4
R0410		-4						-4
R0420	Gross - Proportional reinsurance accepted Gross - Non-proportional reinsurance accepted							0
R0440	Reinsurers' share							0
R0500		-4						-4
110300								
R0550	•	3,814						3,814
R1200	Other expenses							
R1300	Total expenses							3,814

					Direct busi	iness and accept	ed proportional re	einsurance					Ac	cepted non-prop	ortional reinsura	nce	
	Medical expense insurance	Income protection insurance	Workers' compensation insurance	Motor vehicle liability insurance	Other motor insurance	Marine, aviation and transport insurance	Fire and other damage to property insurance	General liability insurance	Credit and suretyship insurance	Legal expenses insurance	Assistance	Miscellaneous financial loss	Non- proportional health reinsurance	Non- proportional casualty reinsurance	Non- proportional marine, aviation and transport reinsurance	Non- proportional property reinsurance	Total Non-Life obligation
	C0020	C0030	C0040	C0050	C0060	C0070	C0080	C0090	C0100	C0110	C0120	C0130	C0140	C0150	C0160	C0170	C0180
R0010 Technical provisions calculated as a whole	0																0
Total Recoverables from reinsurance/SPV and Finite Re after the R0050 adjustment for expected losses due to counterparty default associated to TP calculated as a whole																	0
Technical provisions calculated as a sum of BE and RM Best estimate Premium provisions																	
R0060 Gross	97																97
Total recoverable from reinsurance/SPV and Finite																	
R0140 Re after the adjustment for expected losses due to																	0
counterparty default																	
R0150 Net Best Estimate of Premium Provisions	97																97
Claims provisions	7.10																7.10
R0160 Gross Total recoverable from reinsurance/SPV and Finite	749																749
R0240 Re after the adjustment for expected losses due to																	0
counterparty default																	
R0250 Net Best Estimate of Claims Provisions	749																749
R0260 Total best estimate - gross	846																846
R0270 Total best estimate - net	846																846
R0280 Risk margin	162																162
Amount of the transitional on Technical Provisions																	
R0290 Technical Provisions calculated as a whole R0300 Best estimate																	0
R0310 Risk margin																	0
R0320 Technical provisions - total	1,007		Ī						1			1	<u> </u>	1			1,007
Recoverable from reinsurance contract/SPV and	.,007																.,
R0330 Finite Re after the adjustment for expected losses due to counterparty default - total	0																0
$_{\mbox{\scriptsize R0340}}$ Technical provisions minus recoverables from reinsurance/SPV and Finite Re - total	1,007																1,007

S.19.01.21 Non-Life insurance claims

Total Non-life business

Z0020 Accident year / underwriting year Accident Year

	Gross Claims (absolute amo	Paid (non-cum	iulative)											
		C0010	C0020	C0030	C0040	C0050	C0060	C0070	C0080	C0090	C0100	C0110	C0170	C0180
	Year					Developm	ent year						In Current	Sum of years
		0	1	2	3	4	5	6	7	8	9	10 & +	year	(cumulative)
20100	Prior											0	0	0
20160	2010	5,739	589	0	0	0	0	0	0	0	0		0	6,328
20170	2011	5,636	666	0	0	0	0	0	0	0			0	6,302
0180	2012	6,051	690	0	0	0	0	0	0				0	6,741
20190	2013	6,121	694	0	0	0	0	0					0	6,815
20200	2014	6,459	661	0	0	0	0						0	7,121
20210	2015	6,507	585	0	0	0							0	7,092
20220	2016	6,507	704	0	0								0	7,211
20230	2017	6,520	625	0									0	7,145
0240	2018	6,627	641										641	7,268
20250	2019	7,010											7,010	7,010
0260	,											Total	7,652	69,034

	Gross Undisc	counted Best Es	timate Claim	Provisions									
		C0200	C0210	C0220	C0230	C0240	C0250	C0260	C0270	C0280	C0290	C0300	C0360 Year end
	Year	0	1	2	3	Developme 4	ent year 5	6	7	8	9	10 & +	(discounted data)
R0100	Prior				3	4	J	0	,	0	7	0	uata)
R0160	2010	0	0	0	0	0	0	0	0	0	(0
		0	0	0	0	0	0		0	0)	0
R0170	2011	0	0	0	0	0	0		0	0			0
R0180	2012	0	0	0	0	0	0	0	, ,				0
R0190	2013	0	0	0	0	0	0	0)				0
R0200	2014	0	0	0	0	0	0						0
R0210	2015	0	0	0	0	0							0
R0220	2016	2,453	0	0	0								2,453
R0230	2017	2,693	0	0									2,693
R0240	2018	2,860	0										2,860
R0250	2019	749											749
R0260												Total	8,755

S.23.01.01

Own Funds

Basic own funds before deduction for participations in other financial sector as foreseen in article 68 of Delegated Regulation 2015/35

R0030 R0040 R0050 R0070 R0090 R0110 R0130 R0140	Ordinary share capital (gross of own shares) Share premium account related to ordinary share capital Initial funds, members' contributions or the equivalent basic own-fund item for mutual and mutual-type undertakings Subordinated mutual member accounts Surplus funds Preference shares Share premium account related to preference shares Reconciliation reserve Subordinated liabilities An amount equal to the value of net deferred tax assets Other own fund items approved by the supervisory authority as basic own funds not specified above
R0220	Own funds from the financial statements that should not be represented by the reconciliation reserve and do not meet the criteria to be classified as Solvency II own funds
R0230	Deductions for participations in financial and credit institutions
R0290	Total basic own funds after deductions
R0310 R0320 R0330 R0340 R0350 R0360 R0370 R0390	Ancillary own funds Unpaid and uncalled ordinary share capital callable on demand Unpaid and uncalled initial funds, members' contributions or the equivalent basic own fund item for mutual and mutual - type undertakings, callable on demand Unpaid and uncalled preference shares callable on demand A legally binding commitment to subscribe and pay for subordinated liabilities on demand Letters of credit and guarantees under Article 96(2) of the Directive 2009/138/EC Letters of credit and guarantees other than under Article 96(2) of the Directive 2009/138/EC Supplementary members calls under first subparagraph of Article 96(3) of the Directive 2009/138/EC Other ancillary own funds Total ancillary own funds
R0510 R0540	Available and eligible own funds Total available own funds to meet the SCR Total available own funds to meet the MCR Total eligible own funds to meet the SCR Total eligible own funds to meet the MCR
R0580 R0600 R0620 R0640	MCR
R0710 R0720 R0730 R0740	Reconcilliation reserve Excess of assets over liabilities Own shares (held directly and indirectly) Foreseeable dividends, distributions and charges Other basic own fund items Adjustment for restricted own fund items in respect of matching adjustment portfolios and ring fenced funds Reconciliation reserve
R0780	Expected profits Expected profits included in future premiums (EPIFP) - Life business Expected profits included in future premiums (EPIFP) - Non- life business Total Expected profits included in future premiums (EPIFP)

Tier 1	Tier 1	Tier 2	Tier 3
unrestricted C0020	restricted C0030	C0040	C0050
	20030		20030
0		0	
0		0	
	0	0	0
0			
			0
	0	0	0
67,755			
	0	0	0
0	0	0	0
U	U	U	0
0	0	0	
67,755	0	0	0
		0	0
67 755	0	0	0
			0
			0
67,755	0	0	
	67,755 67,755 67,755 67,755 67,755 67,755	0 0 0 0 0 0 0 0 0 0 0 0 0 0 0 0 0 0 0	0 0 0 0 0 0 0 0 0 0 0 0 0 0 0 0 0 0 0

L/1.LJ
1188.99
C0060
67,75

67,755
0
0
0
67,755

158
158

Solvency Capital Requirement - for undertakings on Standard Formula

		Gross solvency capital requirement	USP	Simplifications
		C0110	C0090	C0120
R0010	Market risk	21,491		
	Counterparty default risk	881		T.
	Life underwriting risk	0		
	Health underwriting risk	2,402		
	Non-life underwriting risk	0		
R0060	Diversification	-2,307		
R0070	Intangible asset risk	0	USP Key For life underwriting risk: 1 - Increase in the amount of annuity	
R0100	Basic Solvency Capital Requirement	22,467	benefits 9 - None	······································
	Calculation of Solvency Capital Requirement	C0100	For health unde	
R0130	Operational risk	327	1 - Increase in the benefits	he amount of annuity
	Loss-absorbing capacity of technical provisions	0	2 - Standard dev premium ris	riation for NSLT health
R0150	Loss-absorbing capacity of deferred taxes	0	3 - Standard dev	riation for NSLT health gross
R0160	Capital requirement for business operated in accordance with Art. 4 of Directive 2003/41/EC	0	premium ris 4 - Adiustment f	k actor for non-proportional
R0200	Solvency Capital Requirement excluding capital add-on	22,794	reinsurance	
R0210	Capital add-ons already set	0	reserve risk	riation for NSLT health
R0220	Solvency capital requirement	22,794	9 - None	
	OH 16 H 56D			derwriting risk: factor for non-proportional
DO 100	Other information on SCR		reinsurance 6 - Standard dev	riation for non-life
R0400	Capital requirement for duration-based equity risk sub-module	0	premium ris	k
	Total amount of Notional Solvency Capital Requirements for remaining part	0	7 - Standard dev	riation for non-life gross k
R0420	Total amount of Notional Solvency Capital Requirements for ring fenced funds	0	8 - Standard dev reserve risk	viation for non-life
R0430	Total amount of Notional Solvency Capital Requirements for matching adjustment portfolios	0	9 - None	
R0440	Diversification effects due to RFF nSCR aggregation for article 304	0		
	Approach to tax rate	C0109		
R0590	Approach based on average tax rate	Not applicable		
			· !	
	Calculation of loss absorbing capacity of deferred taxes	CO130		
R0640	LAC DT	0		
	LAC DT justified by reversion of deferred tax liabilities	0		
	LAC DT justified by reference to probable future taxable economic profit	0		
	LAC DT justified by reference to probable future taxable economic profit LAC DT justified by carry back, current year	0		
R0680	LAC DT justified by carry back, current years	0		
	Maximum LAC DT	0		
RUUJU	MAXIIIUIII LAC DT	U	l	

S.28.01.01

Minimum Capital Requirement - Only life or only non-life insurance or reinsurance activity

	Linear formula component for non-life insurance and reinsurance obligations	C0010		
R0010	MCR _{NL} Result	550		
			Net (of reinsurance/SPV) best estimate and TP calculated as a whole	Net (of reinsurance) written premiums in the last 12 months
			C0020	C0030
R0020 R0030 R0040 R0050 R0060 R0070 R0080 R0100 R0110 R0120 R0130 R0140 R0150 R0160 R0170	Medical expense insurance and proportional reinsurance Income protection insurance and proportional reinsurance Workers' compensation insurance and proportional reinsurance Motor vehicle liability insurance and proportional reinsurance Other motor insurance and proportional reinsurance Marine, aviation and transport insurance and proportional reinsurance Fire and other damage to property insurance and proportional reinsurance General liability insurance and proportional reinsurance Credit and suretyship insurance and proportional reinsurance Legal expenses insurance and proportional reinsurance Assistance and proportional reinsurance Miscellaneous financial loss insurance and proportional reinsurance Non-proportional health reinsurance Non-proportional casualty reinsurance Non-proportional marine, aviation and transport reinsurance Non-proportional property reinsurance		846 0 0 0 0 0 0 0 0 0 0 0 0 0 0 0 0 0 0 0	10,862
R0200	Linear formula component for life insurance and reinsurance obligations MCR_L Result	C0040		
			Net (of reinsurance/SPV) best estimate and TP calculated as a whole	Net (of reinsurance/SPV) total capital at risk
R0210 R0220 R0230	Obligations with profit participation - guaranteed benefits Obligations with profit participation - future discretionary benefits Index-linked and unit-linked insurance obligations		C0050	C0060
R0240 R0250	Other life (re)insurance and health (re)insurance obligations Total capital at risk for all life (re)insurance obligations			
R0310	MCR cap MCR floor	550 22,794 10,257 5,699 5,699 2,153		